

REV[™] SERIES CARBON FIBER DRIVESHAFT ORDER FORM

1350 U-JOINTS

3.2" Dia. / JJC-AC0320

STEP 1: VEHICLE DATA

Total Vehicle Weight: ____

Horsepower: ____

Torque:

Max RPM:

STEP 2:SLIP YOKE & REAR FLANGE

Slip yoke option:

Counter Bored

9080-113 (GM 27 - 1.503" 0.D., 6.9" Long)
9080-114 (GM 32 - 1.886" 0.D., 7.9" Long)
9080-138 (GM 32 - 1.886" 0.D., 5.5" Long)
9080-120 (GM 32 - 1.888" 0.D., 5.5" Long, Hardened) +\$100
9080-122 (Mopar 30 - 1.680" 0.D., 6.1" Long)

Full Spline

□ 9080-112 (GM 27 - 1.503" O.D., 5.5" Long)
□ 9080-116 (GM 32 - 1.886" O.D., 5.5" Long)
□ 9080-115 (GM 32 - 1.886" O.D., 6.9" Long)
□ 9080-121 (GM 27 - 1.499" O.D., 5.5" Long, Hardened) +\$100
□ 9080-118 (Ford 28 - 1.598" O.D., 6.6" Long [4R70W])
□ 9080-125 (Ford 28 - 1.499" O.D., 6.5" Long [C4, AOD, T5, T10])
□ 9080-117 (Ford 31 - 1.685" O.D., 6.4" Long)

Rear flange yoke option:

9080-134 (4 Bolt, 2.0" Pilot, 4.25" Bolt Hole Circle) +\$100
 9080-133 (4 Bolt, 2.95" Pilot, 4.75" Bolt Hole Circle) +\$100
 9080-135 (3 Bolt, 16mm Pilot, 110mm Bolt Hole Circle) +\$200
 None

STEP 3: SFI

Certified to the SFI 43.1 Standard: UYes +\$35

□No

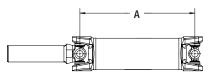
STEP 4: DRIVESHAFT MEASUREMENTS

Take measurements with vehicle at ride height. Measure to within 1/16". Available in lengths up to 65".

If accurate driveshaft sizing is known, please measure:

Center of front U-joint to center of rear U-joint:



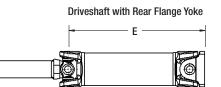


Take this measurement with the slip yoke in its operating position. The slip yoke operating position is typically determined by pulling the slip yoke out of the transmission 1" after it is fully bottomed out.

OR If

If accurate driveshaft sizing is known and a rear pinion flange is required, please measure:

Center of front U-joint to end of flange voke



OF

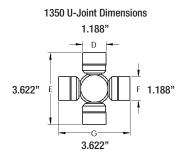


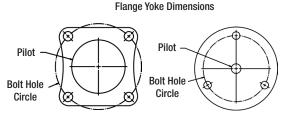
End of transmission tail housing to center of rear U-joint (B): ________ and End of output shaft to end of transmission tail housing (C): _______ Detailed View Minus the Driveshaft Transmission Tail Housing Housing Housing Housing Housing Housing Housing Yoke

Send completed form to your local dealer or to <u>Sales@QA1.net</u>.



For more information and measurements, visit **QA1.net/custom-driveshafts**





WWW.QA1.NET



PAYMENT

100% non-refundable payment required on all custom driveshaft orders before production begins.

LEGAL DISCLAIMER NOTICE

QA1 warrants that this composite driveshaft will be free from defects in material and workmanship for one year from date of sale to the original purchaser. QA1 assumes no responsibility or liability for the selection, installation or any use of the products. The end user acknowledges that the product will be used for vehicles with not more than 2000 HP with max torque of 1500 lb*ft for driveshafts using 1350 Series U-joints and not more than 750 HP with max torque of 500 lb*ft for driveshafts using all other U-joints and assumes any and all risks related to such activities. The end user and any person who installs this product and related components are solely responsible for determination of the suitability of the product and components selected. The end user installs and uses the products and components at their own risk and agrees to fully indemnify QA1 against any claims, damages or losses resulting from the selection, installation or use of the products or related components.

Only experienced and qualified persons should install the products and components. Failure to properly install the product or related components may result in vehicle damage, personal injury or death.

QA1 IS NOT RESPONSIBLE FOR IMPROPER OR INCORRECT INFORMATION PROVIDED BY CUSTOMER.

ALL SALES FINAL.

Warning: Be sure to inspect all components regularly, especially following a crash. Do not use any components which may have been damaged.Warning: If composite driveshaft is dropped or damaged, it should be taken out of service and replaced.

QUESTIONS?

For any questions, please contact QA1 at 800.721.7761 or 952.985.5675 to speak to a support specialist. Our office hours are Monday - Friday, 8 am - 5 pm CST.

SUBMITTING THE ORDER FORM

Please submit this completed order form to an authorized QA1 dealer or directly to QA1 via email at sales@qa1.net or via fax at 952.985.5679.

	By signing below, I agree to the above disclaimer information and confirm that all information I have provided is accurate.			
BUYER	Signature:			Date:
	Print Name:			
	Address:			
	City:	State:		Zip:
38	Email:		Phone:	
	QA1 Dealer Name:			
ALEF	Address:			
	City:	State:		Zip:
OMP SY DE	Email:		Phone:	
	Submitted to QA1 by:			Date: